USING AUTOMATION TO IMPROVE DRAINAGE OPERATIONS AND REDUCE FLOOD RISK

Sammy Huey, PE, Engineer III Pasco County

Scott Shannon, PE, Principal Woodard & Curran

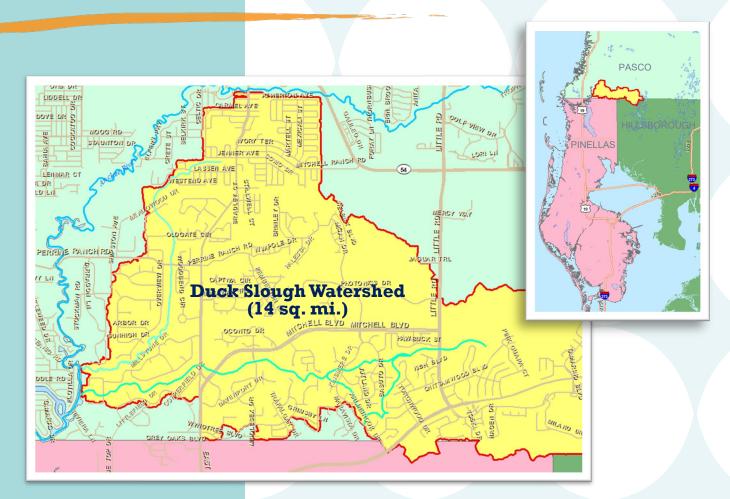
Florida Stormwater Association June 16, 2022





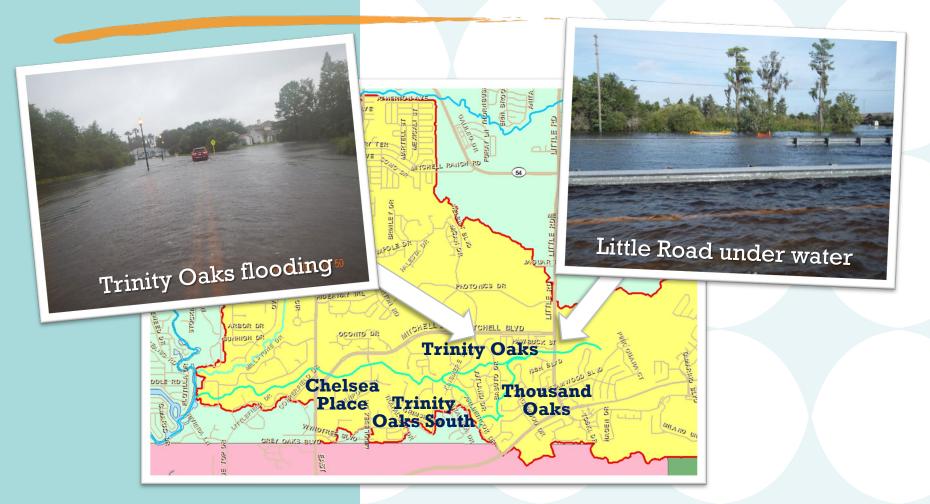


Case Study: Duck Slough Watershed



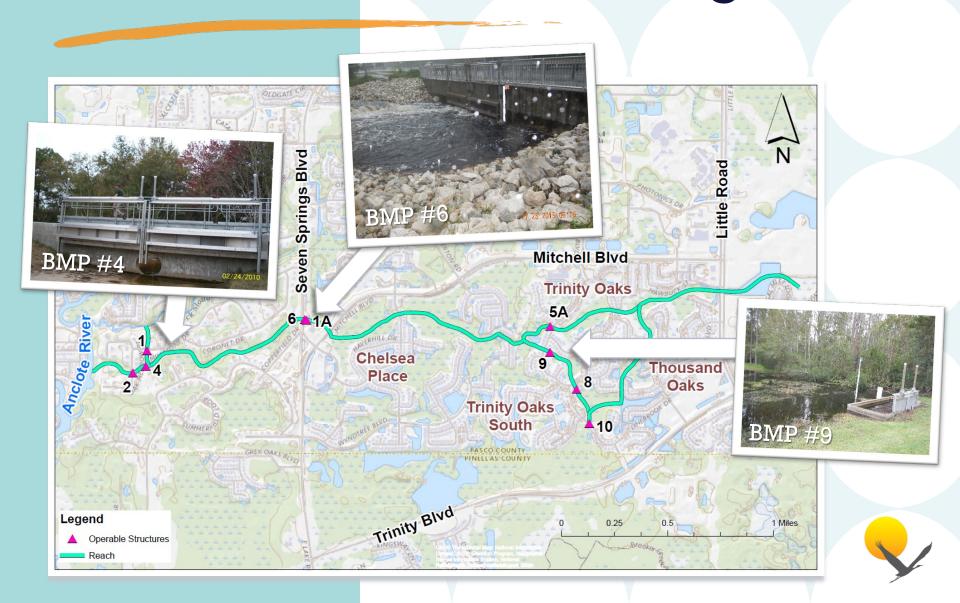


Impacts of Flooding

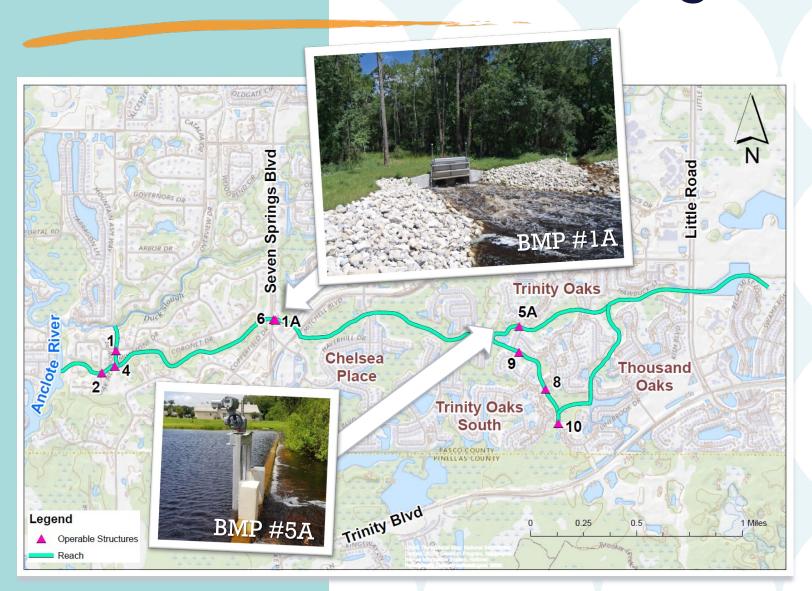




BMP Structures in Duck Slough



BMP Structures in Duck Slough






Operations Prior to Automation





Onsite Improvements



Lighting

Surveillance


Motors & Transducers

Power

Communications



Control Center Improvements



VT SCADA

Surveillance

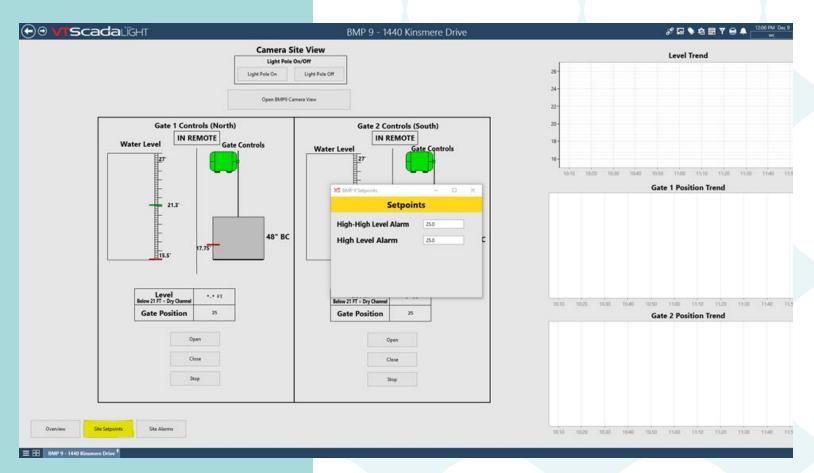
Cable Internet

User Manual

IT Department & Support



Remote Operability (SCADA)





Project Timeline and Cost

Phase / Tasks Months:	1	2	3	4	5	6	7	8	9	10	11 1	2
Site Design(s) Instruments (i.e. pressure sensors) Electric Equipment & Lighting SCADA Panels Camera System (w/ Vendor assistance) Communications (fiber, cellular, radio)									\$.	1.4	4 _N	1
Field Installation Trenching, Service, Permits Equipment mounting and testing Wiring of equipment (i.e. Actuators, fiber components, level sensor, lighting) Camera mounting, Inspections												
Controls Implementation PLC Programming HMI and screen development Alarming, Computer configuration Start-Up, Testing, Training												





Expansion Opportunities

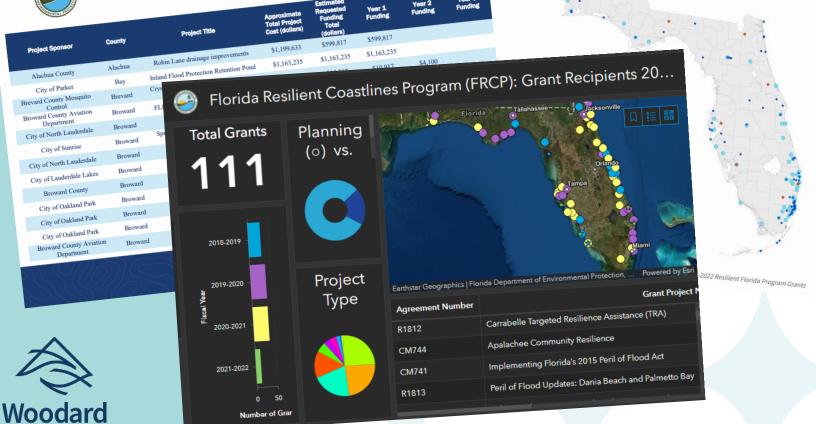


& Curran

2022-23 Statewide Flooding and Sea Level Rise Resilience Plan

Number of Grar

Projects funded by the Resilient Florida Program for fiscal year 2021-22





Lessons Learned

- 1. Get all stakeholders involved early in the process
- 2. Determine whether the telemetry system will be dependent on an outside or internal source
- Ensure proposed system is compatible to your IT security standards
- 4. Consider the degree to which backup systems are warranted
- 5. Consider the need to protect electronics onsite with solar shielding



Public Engagement



